#### UNITED STATES SECURITIES AND EXCHANGE COMMISSION Washington, DC 20549-1004

#### FORM 8-K

CURRENT REPORT PURSUANT TO SECTION 13 OR 15(d) OF THE SECURITIES EXCHANGE ACT OF 1934

Date of Report (Date of earliest event reported) March 27, 2013

#### **GENERAL MOTORS COMPANY**

(Exact Name of Registrant as Specified in its Charter)

DELAWARE (State or other jurisdiction of incorporation)

**001-34960** (Commission File Number)

**300 Renaissance Center, Detroit, Michigan** (Address of Principal Executive Offices)

27-0756180 (I.R.S. Employer Identification No.)

**48265-3000** (Zip Code)

(313) 556-5000 (Registrant's telephone number, including area code)

Not Applicable

(Former name or former address, if changed since last report)

Check the appropriate box below if the Form 8-K filing is intended to simultaneously satisfy the filing obligation of the registrant under any of the following provisions:

□ Written communications pursuant to Rule 425 under the Securities Act (17 CFR 230.425)

Soliciting material pursuant to Rule 14a-12 under the Exchange Act (17-CFR 240.14a-12)

Pre-commencement communications pursuant to Rule 14d-2(b) under the Exchange Act (17 CFR 240.14d-2(b))

Pre-commencement communications pursuant to Rule 13e-4(c) under the Exchange Act (17 CFR 240.13e-4(c))

Item 7.01 Regulation FD Disclosure Item 9.01 Financial Statements and Exhibits Signature Index to Exhibits

Analyst Presentation Charts - GM North America's Performance and Outlook

#### Item 7.01 Regulation FD Disclosure

On March 27, 2013, Mr. Chuck Stevens, General Motors North America Chief Financial Officer made a presentation to financial analysts to provide an overview of GM North America's performance and outlook. The presentation contains certain information not previously publicly disclosed. GM's presentation to financial analysts is attached as Exhibits 99.1.

#### Item 9.01 Financial Statements and Exhibits

#### EXHIBITS

<u>Exhibit</u>

**Description** 

Method of Filing

Exhibit 99.1

Analyst Presentation Charts - GM North America Performance and Outlook Attached as Exhibit

#### SIGNATURE

Pursuant to the requirements of the Securities Exchange Act of 1934, the Registrant has duly caused this report to be signed on its behalf by the undersigned hereunto duly authorized.


GENERAL MOTORS COMPANY (Registrant)

Date: March 27, 2013

By:

Anne T. Larin Corporate Secretary

/s/ ANNE T. LARIN



# FORWARD LOOKING STATEMENTS

In this presentation and in related comments by our management, our use of the words "expect," "anticipate," "possible," "potential," "target," "believe," "commit," "intend," "continue," "may," "would," "could," "should," "project," "projected," "positioned," "outlook" or similar expressions is intended to identify forward looking statements that represent our current judgment about possible future events. We believe these judgments are reasonable, but these statements are not guarantees of any events or financial results, and our actual results may differ materially due to a variety of important factors. Among other items, such factors may include: our ability to realize production efficiencies and to achieve reductions in costs as a result of our restructuring initiatives and labor modifications; our ability to maintain guality control over our vehicles and avoid material vehicle recalls; our ability to maintain adequate financing sources, including as required to fund our planned significant investment in new technology; our ability to successfully integrate Ally Financials International Operations; the ability of our suppliers to timely deliver parts, components and systems; our ability to realize successful vehicle applications of new technology; overall strength and stability of our markets, particularly Europe; and our ability to continue to attract new customers, particularly for our new products.

GM's most recent annual report on Form 10-K provides information about these and other factors, which we may revise or supplement in future reports to the SEC.

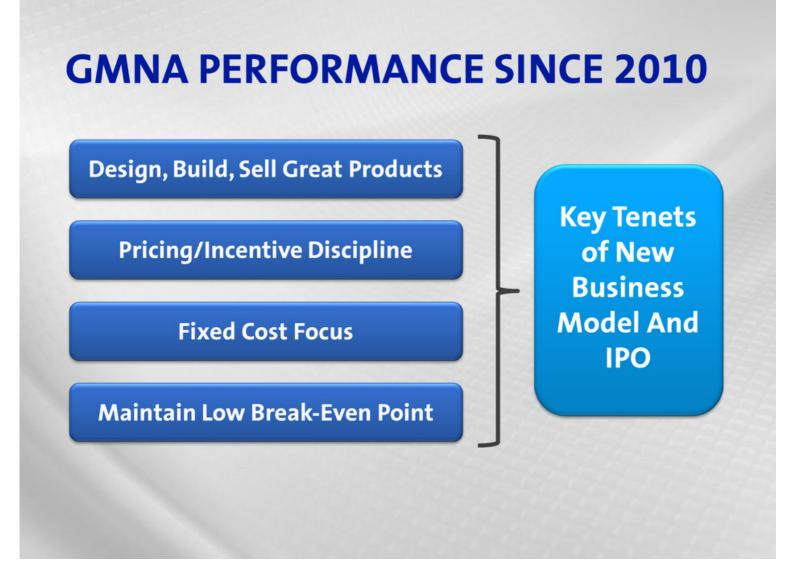


### **GMNA** Performance Since 2010

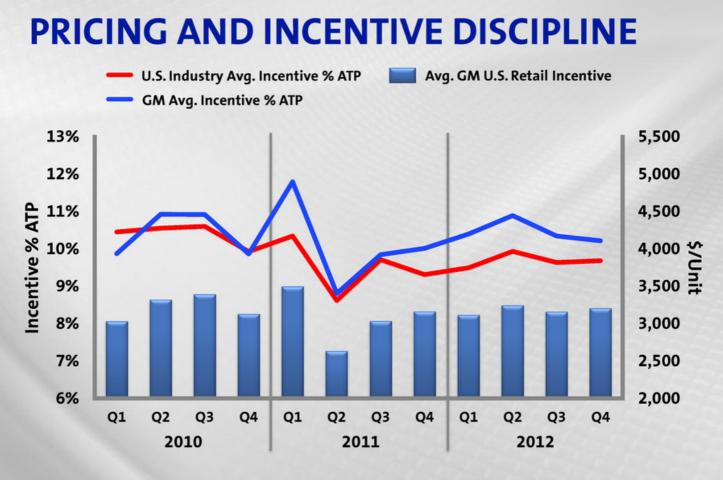
# 2013... A Transition Year

## The Road to 10% EBIT- Adjusted Margin





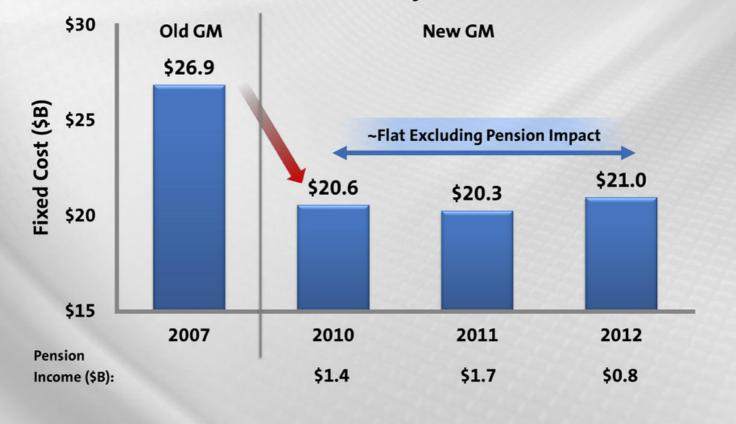


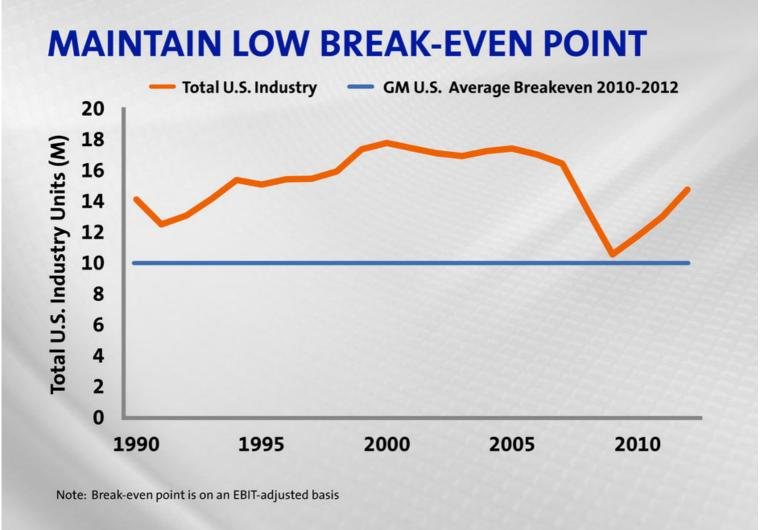


Note: Incentive & ATP Information Based on J.D. Power and Associates Power Information Network data

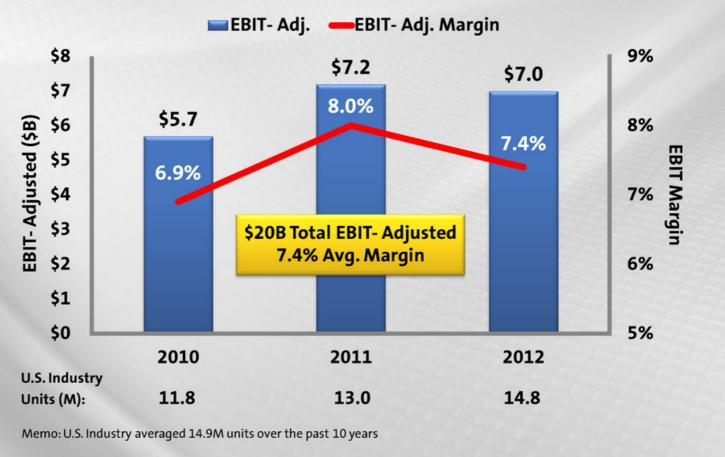
## **STRONG FOCUS ON FIXED COST**

Fixed Cost Reduced by ~25% Since 2007





## **GMNA FINANCIAL PERFORMANCE**





### **GMNA** Performance Since 2010

# 2013... A Transition Year

## The Road to 10% EBIT- Adjusted Margin



# **2013 GMNA OUTLOOK**

| Volume                    | <ul> <li>Expect U.S. industry increase of ~5%</li> <li>Expect modest share increase</li> </ul>                                  | +                 |
|---------------------------|---|-------------------|
| Mix                       | <ul> <li>Increased luxury vehicles offset with increased small cars</li> <li>Expect truck production to be flat</li> </ul>      | $\Leftrightarrow$ |
| Price                     | <ul> <li>Favorable price on new vehicles</li> <li>Unfavorable price on carryover vehicles</li> <li>Overall favorable</li> </ul> | <b>↑</b> ₩        |
| Cost                      | <ul> <li>Pension/D&amp;A/Advertising/Material content<br/>on new products</li> </ul>  | +                 |
| EBIT-Adj.                 |   | +                 |
| Margin                    |   | $\Leftrightarrow$ |
| Represents Trend vs. 2012 |   |                   |

#### **CHEVROLET SILVERADO AND GMC SIERRA**



### **DESIGN, BUILD, SELL GREAT PRODUCTS**



**Chevrolet Impala** 



#### **Chevrolet Stingray**



**Buick Encore** 



Cadillac ATS



Cadillac XTS





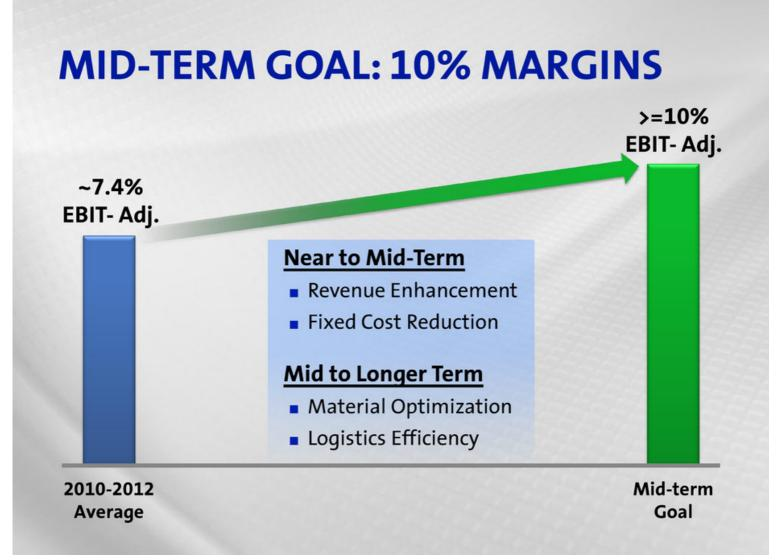


### **GMNA Performance Since 2010**

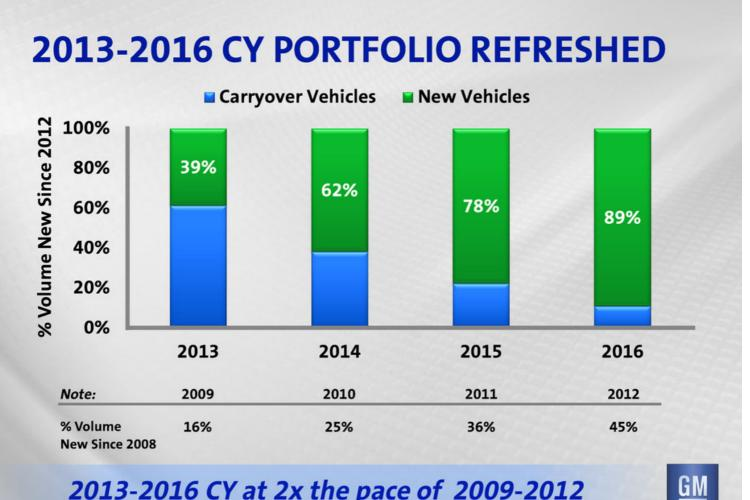
# 2013... A Transition Year

# The Road to 10% EBIT- Adjusted Margin









2013-2016 CY at 2x the pace of 2009-2012

#### 

#### OTHER REVENUE ENHANCEMENT OPPORTUNITIES

- Enhanced dealer facilities
  - Over 4,000 dealers participating
  - Strong focus on California and New York
- Eliminate residual gap currently 200 basis points
- Fully leverage banking strategy
  - GM Financial generating >20k incremental sales annually



# FIXED COSTS (~100 BPS)

#### **Targeting 6% reduction in SG&A**

- Overhead
- IT I

#### Expect manufacturing efficiencies in the range of 5%

- Tier I/Tier II mix
- Skilled trades competitiveness
- Footprint optimization
- Project expense

# Intended to offset D&A, marketing and pension headwinds in 2013

# MATERIAL AND LOGISTICS (~100 BPS)

#### **Material cost optimization**

- Global architectures from ~60% of today's volume to ~95% by 2018
- Supplier strategic sourcing
- Supplier footprint
- Further leverage scale

#### **Logistics efficiencies**

- Premium freight
- Mode optimization
- Inbound freight optimization



# SUMMARY – GMNA

- Generated \$20B EBIT-adjusted in the last three years
- Launch of several key products makes 2013 an important transition year
- Sound foundation being laid for ~10% margins by mid-decade





#### EVERYTHING BEGINS AND ENDS WITH GREAT PRODUCTS

